CITY OF EL SEGUNDO POLICE DEPARTMENT

2011 ANNUAL CRIME STATISTICAL REPORT

INTRODUCTION

The mission of the El Segundo Police Department is to provide a safe and secure community while treating all people with dignity and respect. Each year the El Segundo Police Department collects and disseminates an Annual Statistical Report. The statistical crime data in this report provides the Police Department a view of criminal trends and conduct as a tool for crime analysis.

Overall, crime in 2011 increased 2% compared to the previous year.

CRIMES BY OFFENSE AND COMPARISON WITH PREVIOUS YEARS

UNIFORM CRIME REPORT -- PART I CRIMES

OFFENSE	2007	2008	2009	2010	2011	CHANGE 2010/2011
Homicide	0	1	0	0	0	0%
Rape	3	2	4	5	4	-20%
Robbery	17	22	17	17	15	-12%
Aggravated Assaults	16	20	15	12	19	+58%
Burglary	154	148	208	141	161	+14%
Larceny	557	433	462	360	338	-6%
Motor Vehicle Thefts	65	52	49	40	51	+28%
Arson	5	4	1	2	1	-50%
Total Offenses	817	682	756	577	589	+2%

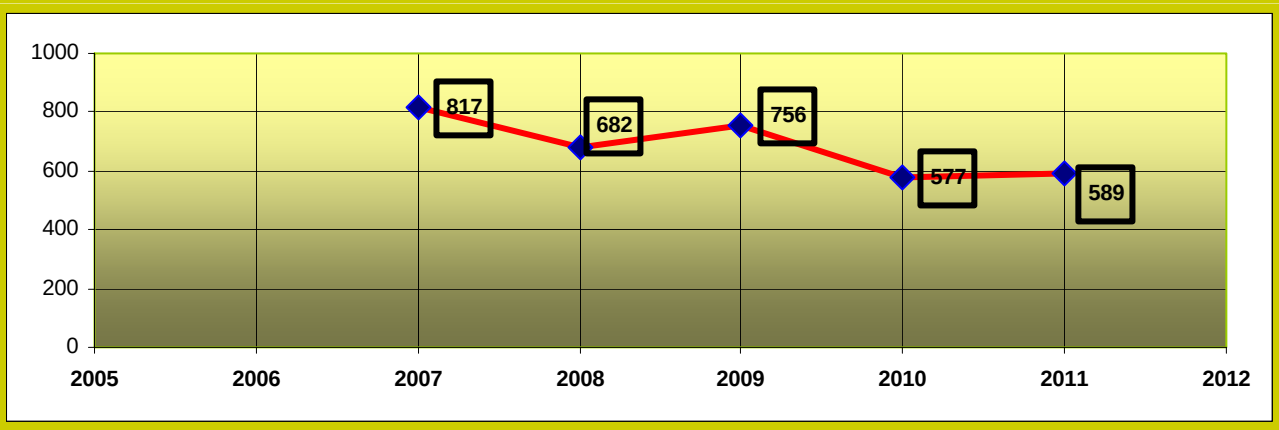

PART I CRIMES COMPARISON 2010-2011

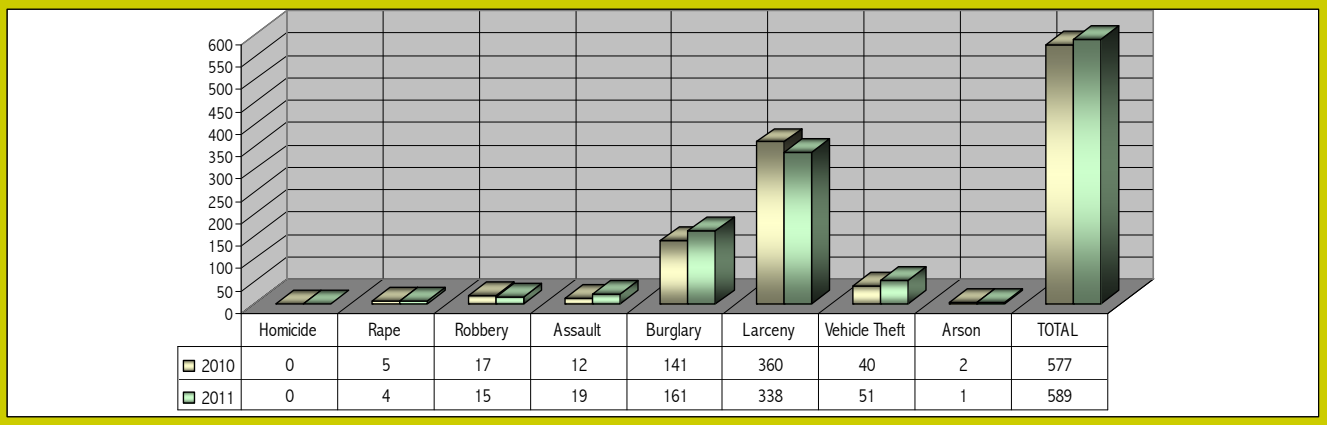

	Homicide	Rape	Robbery	Assault	Burglary	Larceny	Vehicle Theft	Arson	TOTAL
2010	0	5	17	12	141	360	40	2	577
2011	0	4	15	19	161	338	51	1	589

2011 CRIMES AGAINST PEOPLE & PROPERTY

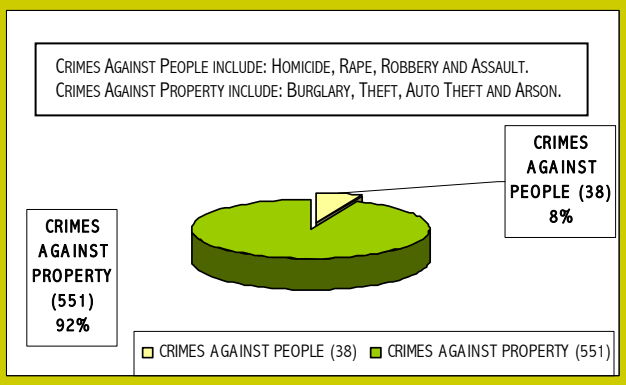

2011 BURGLARY

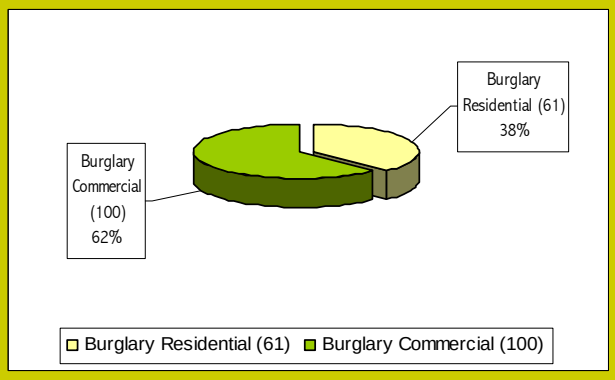

2011 LARCENY

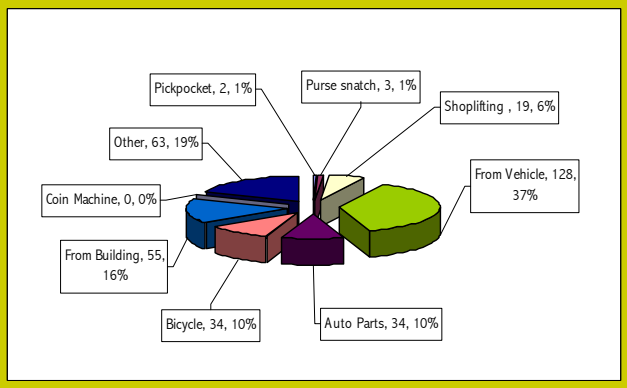

2011 VEHICLE THEFT

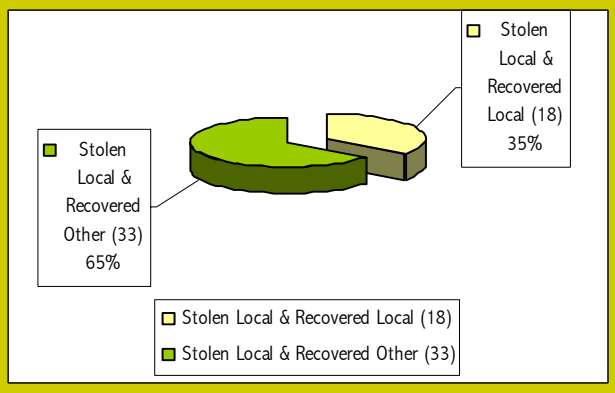

2011 REPORTED CRIMES

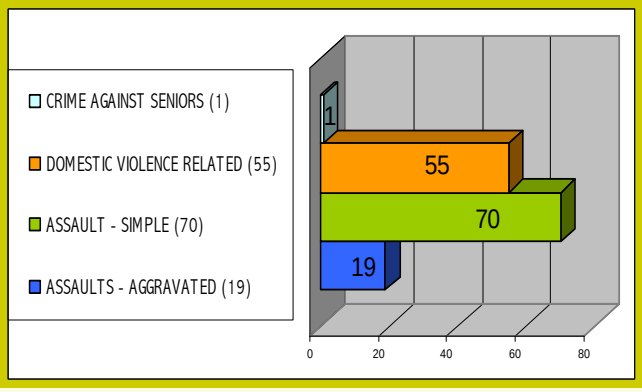

2011 ROBBERY

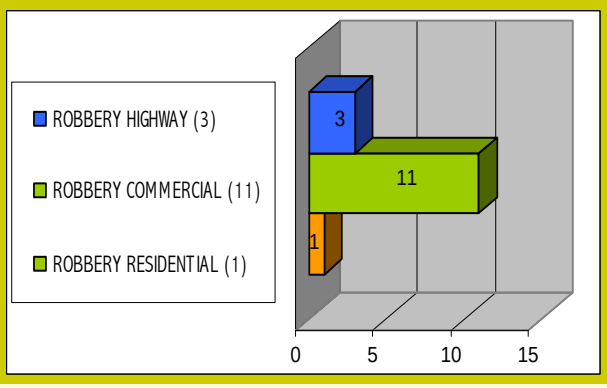

FIELD OPERATIONS ACTIVITY

The Field Operations Bureau has the primary responsibility of safeguarding the community through the prevention of crime, suppression of criminal activity, maintaining traffic safety, investigation of criminal offenses, apprehension of criminals, preservation of the peace, and protection of life and property.

PART I CRIME INCIDENTS BY MONTH

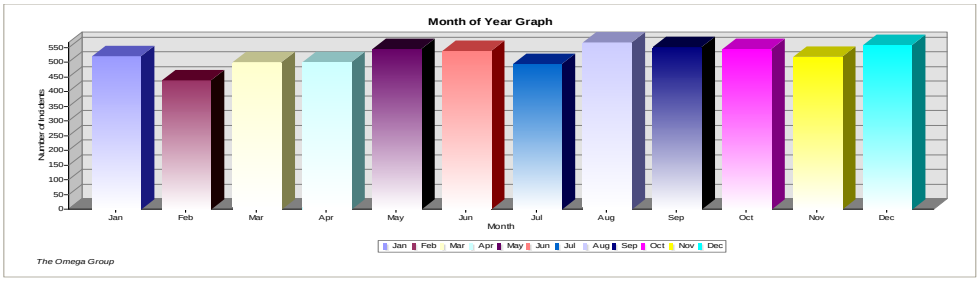

PART I CRIME INCIDENTS BY DAY OF WEEK

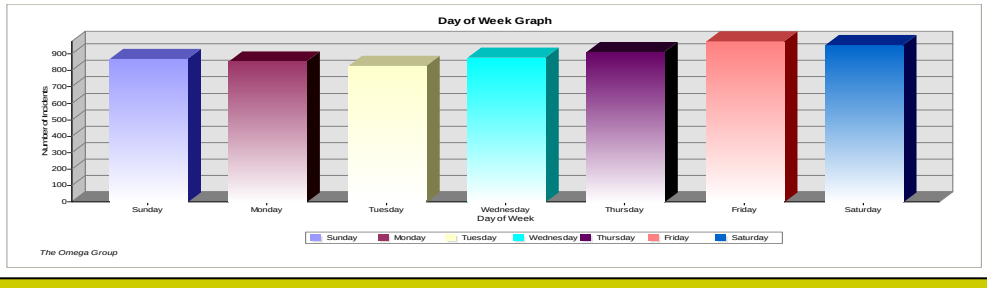

PART I CRIME INCIDENTS BY TIME OF DAY

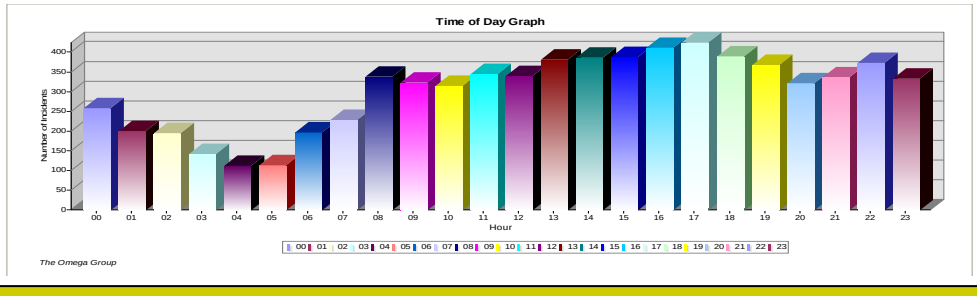

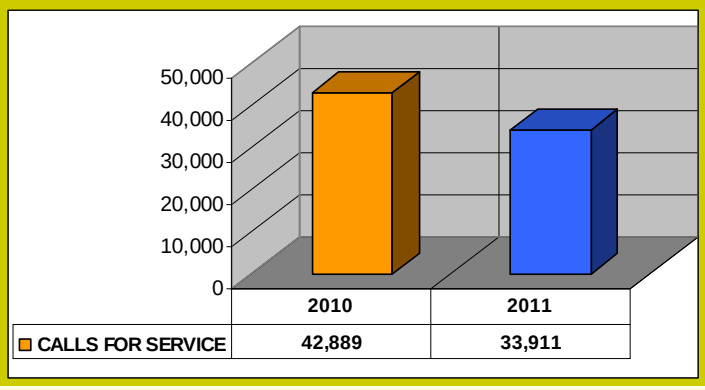

ACTIVITY	2010	2011	CHANGE
Calls for Service	42,889	33,911	-21%

INVESTIGATIVE DIVISION

The Investigative Division has the primary responsibility of investigating crimes that occur within the City.

CRIME CASE ASSIGNED AND CLEARED	2010	2011	CHANGE
Total # of cases assigned	561	542	-3%
Total # of cases cleared	443	390	-12%
% CLEARED	79%	72%	

PART II CRIMES

OFFENSE	2010	2011	%
ASSAULTS (SIMPLE)	68	70	+3%
FORGERY	40	32	-20%
FRAUD	109	129	+18%
EMBEZZLEMENT	5	4	-20%
STOLEN PROPERTY	15	7	-53%
VANDALISM	149	117	-21%
WEAPONS VIOLATION	22	10	-55%
PROSTITUTION	1	9	+100%
SEX CRIME/OFFENSES	7	20	+100%
CHILD ABUSE/NEGLECT	18	39	+100%
DRUG OFFENSES	256	82	-68%
DUI ALCOHOL/DRUGS	367	307	-16%
LIQUOR LAWS	19	12	-37%
PUBLIC INTOXICATION	125	84	-33%
VAGRANCY	0	2	+100%
DISORDERLY CONDUCT	4	15	+100%
CRIMINAL/FEAR THREATS	17	28	+65%
ANNOYING PHONE CALLS	28	28	0%
CURFEW/LOITERING	0	0	0%
RUNAWAY JUVENILE	8	1	-88%
TOTALS	1,258	996	-21%

2011 PART II CRIMES

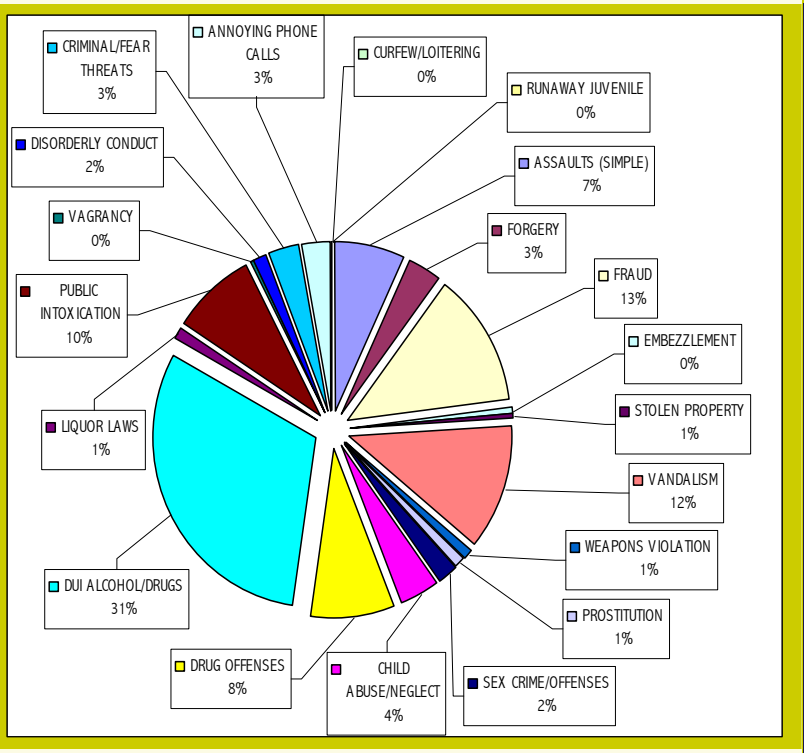

ACTIVITY	2010	2011	CHANGE
Arrests	1,193	817	-32%
Citation Arrests	1,461	1,025	-30%

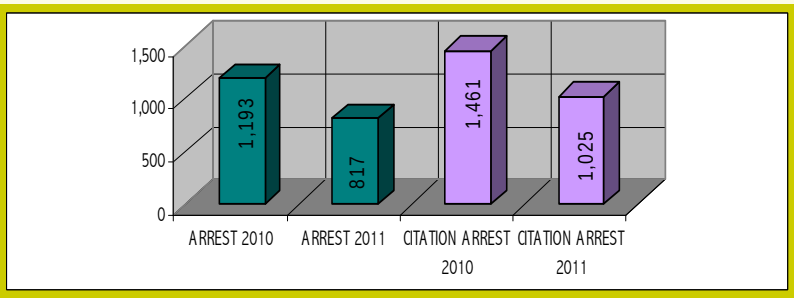

SPECIAL OPERATIONS ACTIVITY

The Special Operations Division has the primary responsibility to reduce traffic accidents in the City and to insure safe motoring within its borders. This is accomplished by maintaining high-visibility enforcement, emphasizing compliance with traffic and parking laws, traffic safety education, and assisting other City departments in design, engineering, and mitigation to ensure efficient traffic flow.

TRAFFIC COLLISION	2010	2011	CHANGE
DUI	8	13	+63%
FATAL	0	0	0%
PROPERTY DAMAGE	83	41	-51%
INJURY VEHICLE	53	57	+8%
INJURY BICYCLE	5	3	-40%
INJURY PEDESTRIAN	9	2	-78%
FELONY HIT&RUN	0	4	+100%
MISDEMEANOR HIT&RUN	45	33	-27%
CITY PROPERTY	14	9	-36%
TC COMPARISON	**217**	**162**	**-25%**

MOST FREQUENT TRAFFIC COLLISIONS BY LOCATION	2010	2011	CHANGE
E GRAND AV/ N SEPULVEDA BL	6	8	+33%
AVIATION BL/EL SEGUNDO BL	7	6	-14%
ROSECRANS AV/S SEPULVEDA BL	6	5	-17%
800 BLOCK OF S SEPULVEDA BL	6	5	-17%
S SEPULVEDA BL/EL SEGUNDO BL	5	4	-20%
S SEPULVEDA BL/HUGHES WY	4	3	-25%
E MARIPOSA AV/N SEPULVEDA BL	3	3	0%
S DOUGLAS ST/EL SEGUNDO BL	1	2	+100%
PALM AVE/SEPULVEDA BL	1	2	+100%
MAIN ST/MARIPOSA AV	2	2	0%

TRAFFIC COLLISION AND PRIMARY COLLISION FACTORS COMPARISON 2010-2011

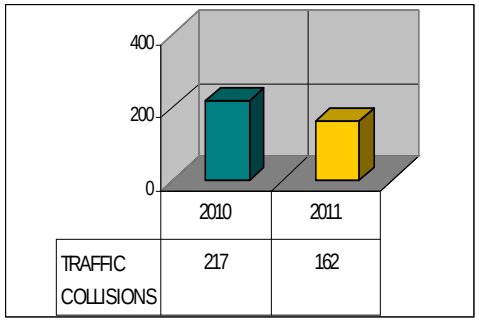

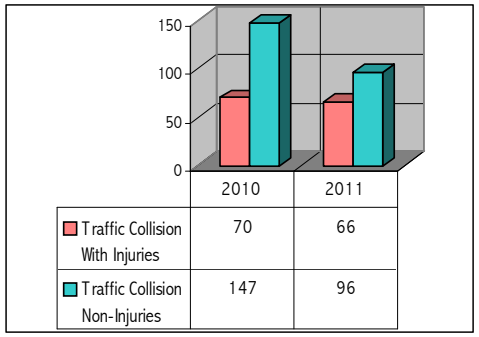

2011 TRAFFIC COLLISIONS
MOST FREQUENT BY LOCATION
HOT SPOT AREAS MAP
RED = HIGH - YELLOW = LOW

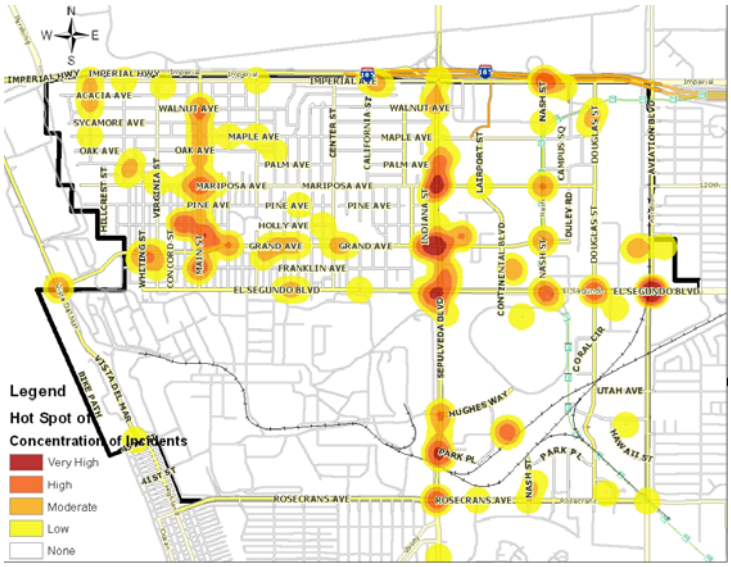

ANIMAL CONTROL ACTIVITY

The Animal Control section has the primary responsibility to provide animal control services to all residents of the City of El Segundo by handling and investigating all animal complaints, public nuisances and enforcing animal related laws including licensing requirements, animal abandonment and prosecutions for animal cruelty.

INCIDENTS	2010	2011	CHANGE
ANIMAL CONTROL CALLS	1,237	862	-30%
ANIMAL BITES	8	14	+75%
ANIMAL CRUELTY	0	2	+100%

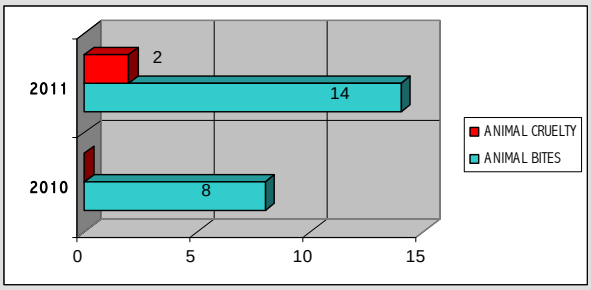

PARKING ENFORCEMENT ACTIVITY

The Parking Enforcement Section has the primary responsibility for the enforcement of all City ordinances related to on-street parking throughout the City.

PARKING ENFORCEMENT	2010	2011	CHANGE
2 Hour Parking	290	401	+38%
Handicap	178	138	-22%
No Parking Street Sweeping	5,195	5,160	-1%
Permit Parking City Property	22	35	+59%
No Current License Tab	559	557	-1%
Other *	1,607	2,113	+31%
TOTAL	**7,851**	**8,404**	**+7%**



* Other includes parked in a posted no parking anytime, double parking, wrong way parking, parked in a fire lane, etc.

For additional information, contact:

El Segundo Police Department
Emma Johnson
348 Main Street
El Segundo, CA 90245
Telephone: (310) 524-2200